


Warehouse Template





Choice of Storage Systems

Choice of storage systems would be incomplete if its integration with any kind of handling systems is not taken into account.

Indicative questions to be considered:

- Apart from lift trucks are other systems for the handling and transit of materials used?
- Which is the required aisle width? It is directly related to the space utilization.

02

Receipts & Dispatch Areas

Design of supporting areas such as: receipts and dispatch, returns, destroyed, cross-docking, office facilities, is also crucial!

Depth of receipts and dispatch area:

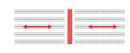
- Minimum: 15metres,
- Optimum: 20 metres,
- Maximum:25 metres
- 20-25% of storage area. Which is the speed with which goods are forwarded to storage area? Which is the cross-docking volume?



Aisles Orientation

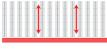
Fishbone Concept

Racks Parallel to length
Central Aisle Vertical to Length



Hair Comb Concept

- Racks Vertical to length
- Central Aisle Parallel to Length



4

Materials Flow, Goods In, Goods Out

Material Flow: I Material Flow: L Material Flow: U

)5

Loading & Unloading

A typical 17 m truck needs maneuver area of 35 m. Use of 45 degrees saw tooth type docks decreases this space to 26 m